

Reliability features in Postgres Pro:

BiHA, load balancing and backups





PGConf India 2025

Leonid Albrekht, I.albrekht@postgrespro.ru

## **Leonid Albrekht**







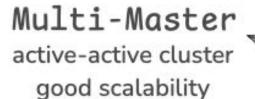
## Roadmap



- Reminder about Postgres Physical replication
- What is Postgres Pro BiHA Build-In High Availability
- BiHA Architecture
- Failover, switchover and network isolation
- Benefits of BiHA
- Clients connections and load balancing
- Backup options

## **Postgres Professional**



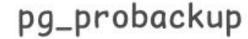


Shardman

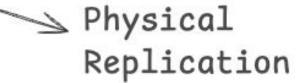
some sort of HA great scalability







safe your data helps in HA cluster

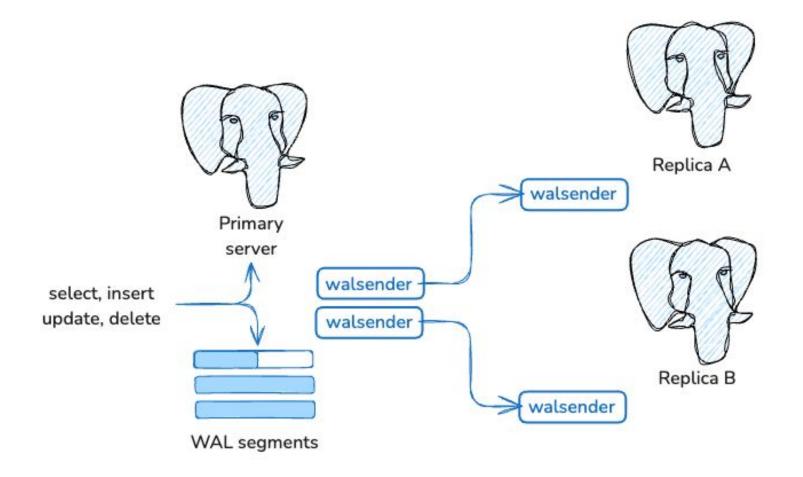


safe from some sort of failures allows to distribute the load postgres pro features

## **BiHA** overview

## Physical replication





#### Replication

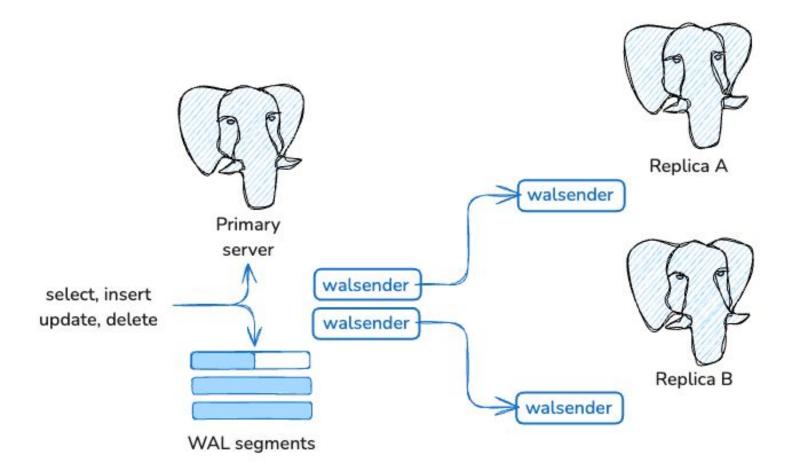
The process to synchronizing multiple copies of a database cluster on different servers

#### **Purpose**

- Reliability if one of the servers fails, the system must maintain availability
- Scalability
- Load distribution between server

## Physical replication



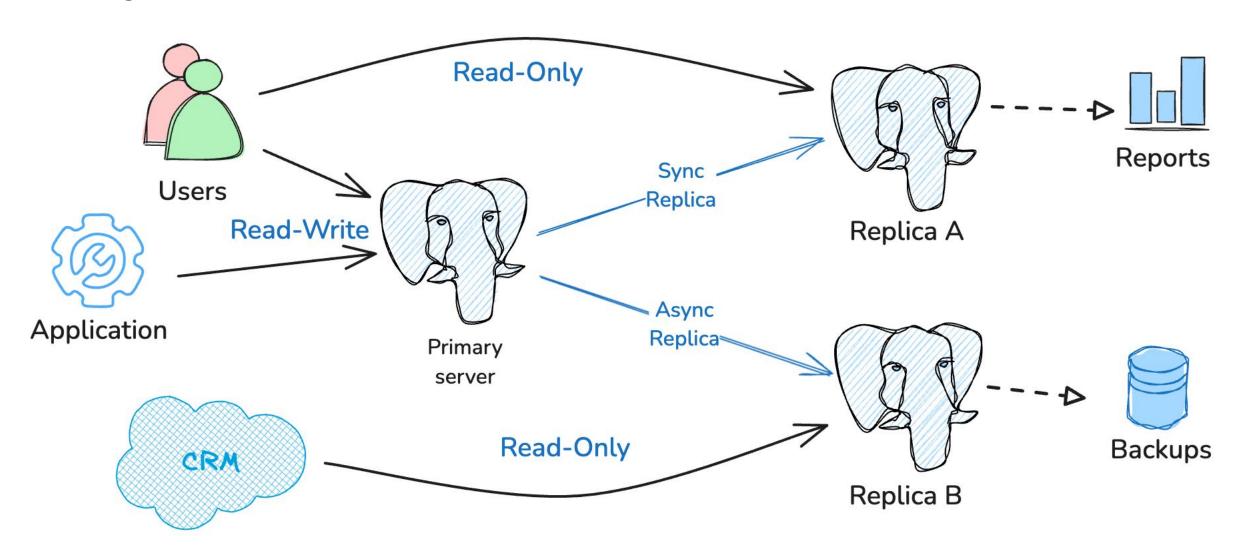


## Physical replication Primary -> Replica

- Data flow in one direction only
- Binary server compatibility is required
- Only the the whole cluster can be replicated

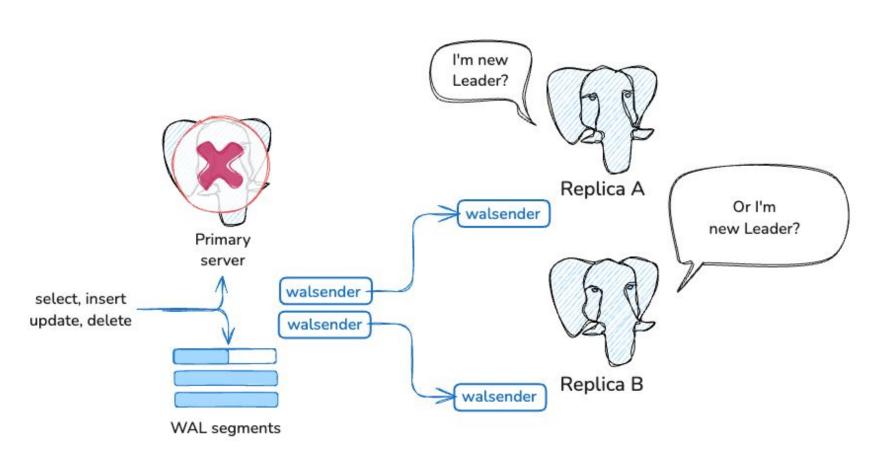
## Physical replication







## Physical replication: Switching to a replica

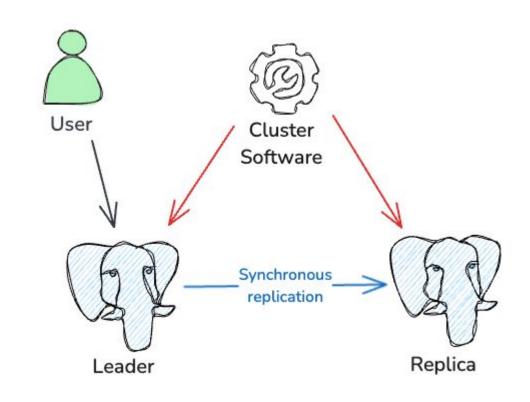


- None of the servers will become leaders without manual intervention
- No automation from the box
- Create procedures, call a DBA at night, etc

## Physical replication: Failover



- The decision to change roles in a failover cluster when a Leadr fails can be made automatically
- The main tasks of cluster software are:
  - Detect a failure
  - Promote the Replica to a new leader
  - Prevents split-brain



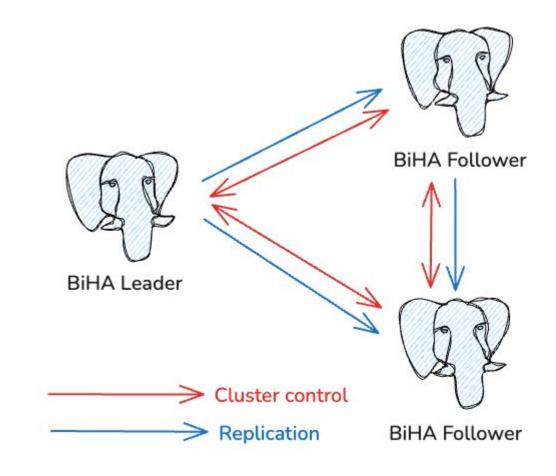
Popular cluster software: Patroni, Stolon, Corosync ....

## Postgres Pro: BiHA



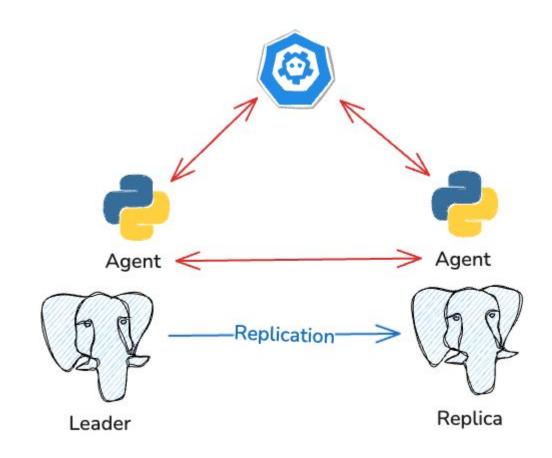
#### **BiHA - Built-in-High-Availability**

- Build on top of physical replication
- Leader-Follower Model
- Extension in Postgres Pro Enterprise Edition (16.x and newer)
- Automatic failover
- SQL and CLI interface
- No additional external cluster software required
- No additional license required



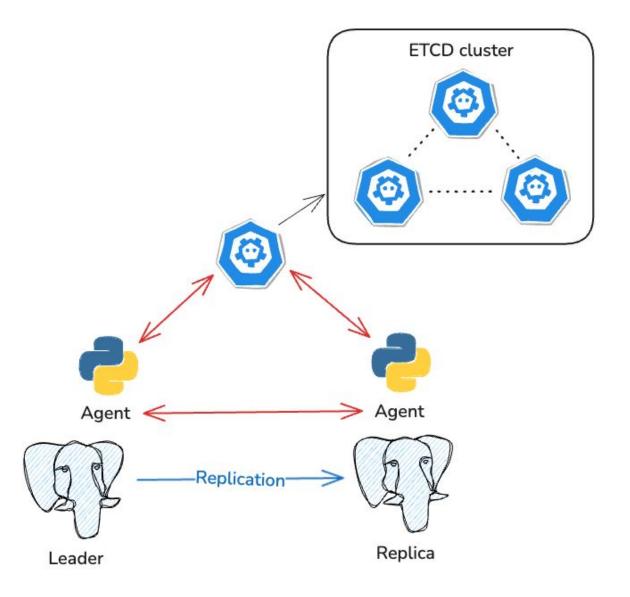


- Additional software like agents
- Additional DCS cluster
- New network channels and ports to look for



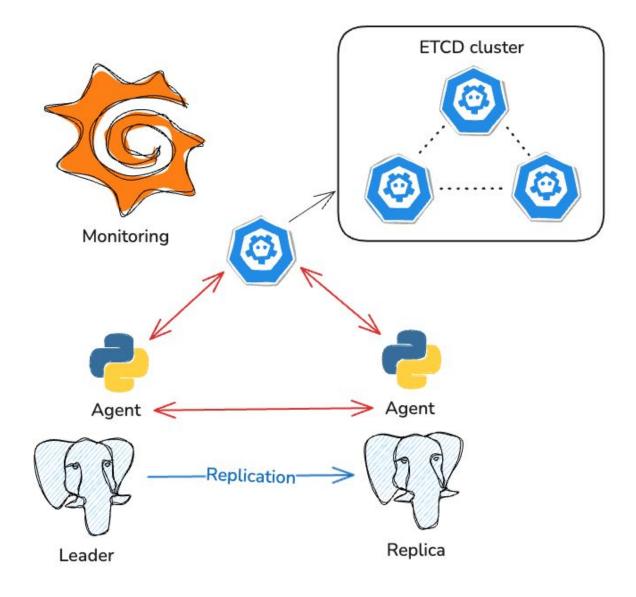


- Additional software like agents
- Additional DCS cluster
- New network channels and ports to look for
- External cluster software also require HA



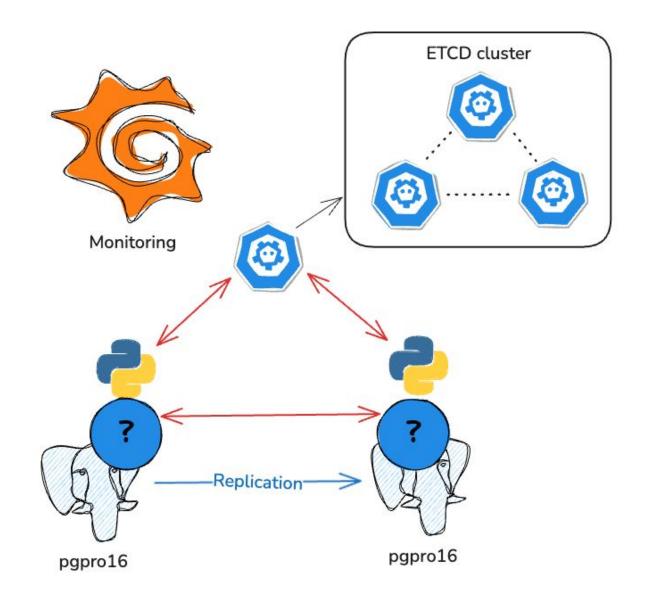


- Additional software like agents
- Additional DCS cluster
- New network channels and ports to look for
- External cluster software also require HA
- Monitoring system became more complicated

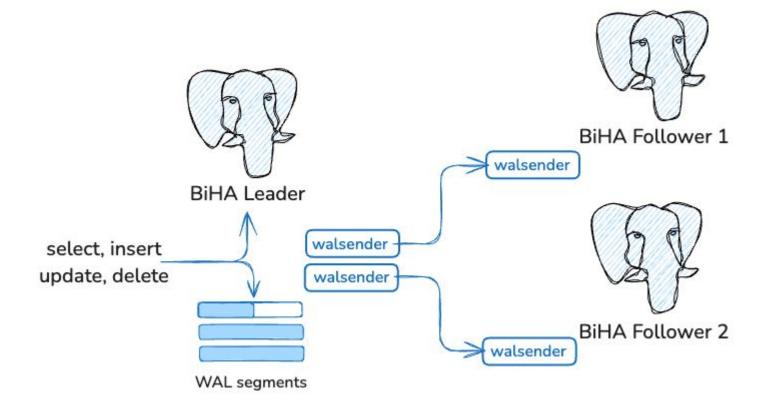




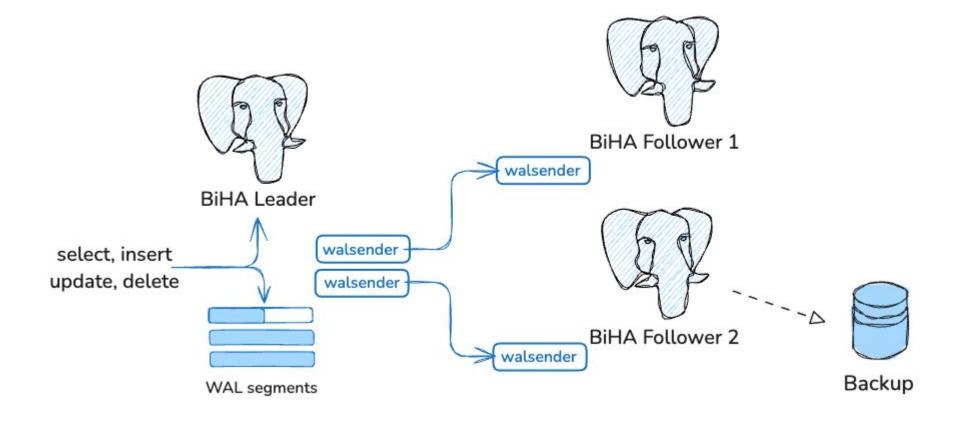
- Additional software like agents
- Additional DCS cluster
- New network channels and ports to look for
- External cluster software also require HA
- Monitoring system became more complicated
- Delays with software updates



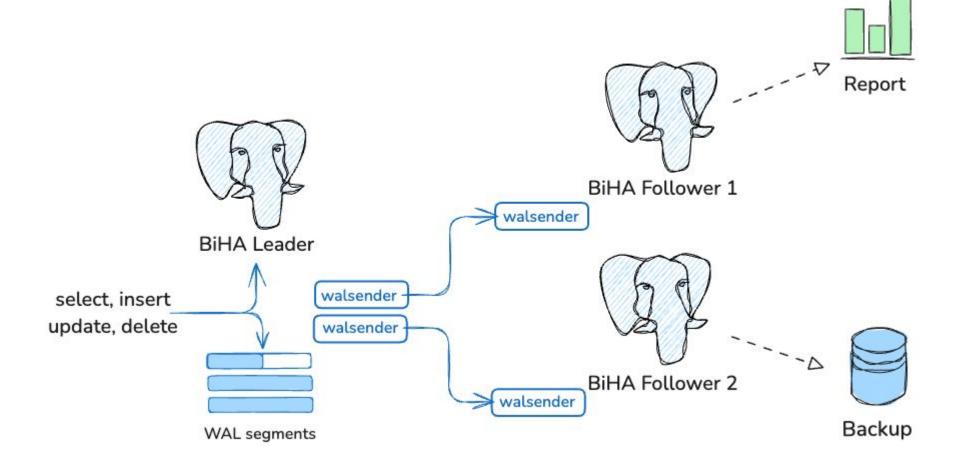




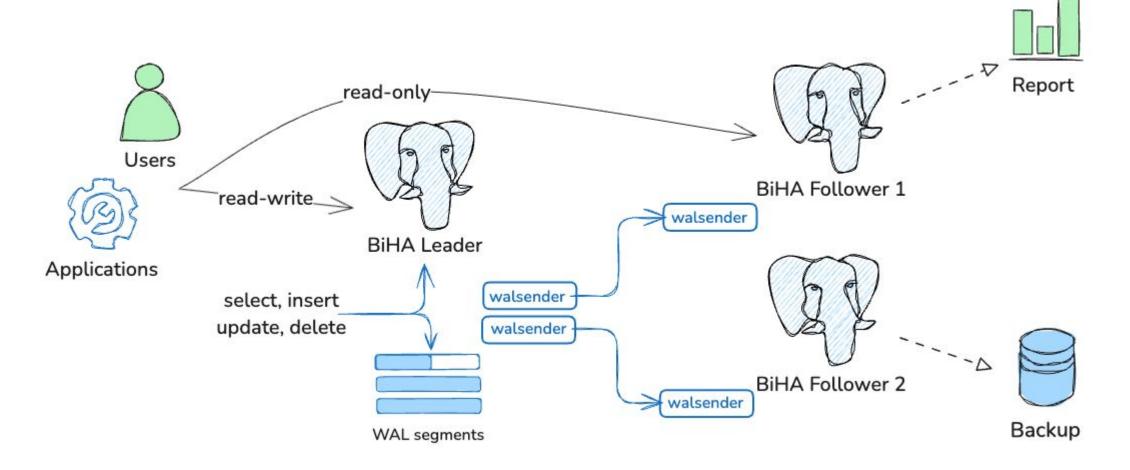




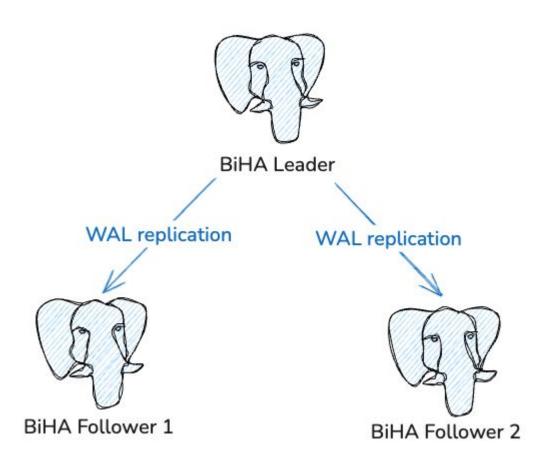








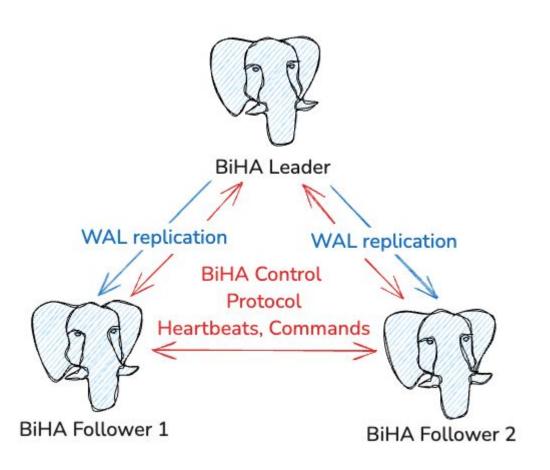




#### \$ ps aux|grep BiHA

postgres ..... postgres: BiHA worker: node 1

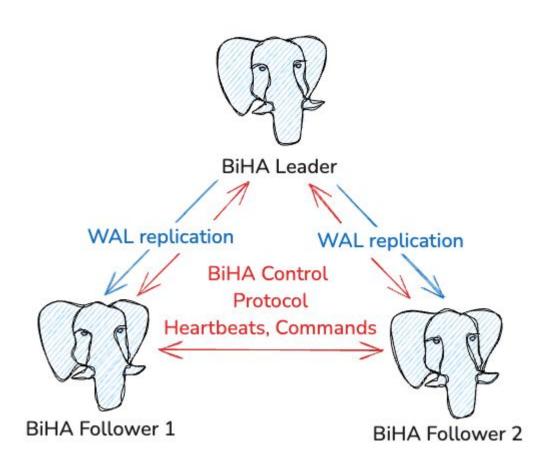




#### \$ ps aux|grep BiHA

postgres ...... postgres: BiHA worker: node 1





#### \$ ps aux|grep BiHA

postgres ..... postgres: BiHA worker: node 1

#### \$ cat \$PGDATA/pg\_biha/biha.conf

node\_count=3

1:bp-astra-biha-1:15432:5432:regular 2:bp-astra-biha-2:15432:5432:regular 3:bp-astra-biha-3:15432:5432:regular crc=525348322

#### \$ cat <a href="#">\$PGDATA/pg\_biha/biha.state</a>

node\_id=1 term=8 leader\_id=1 node\_error=0 next\_tli=0 next\_tle\_begin=0 next\_tle\_end=0

...

crc=3842108773

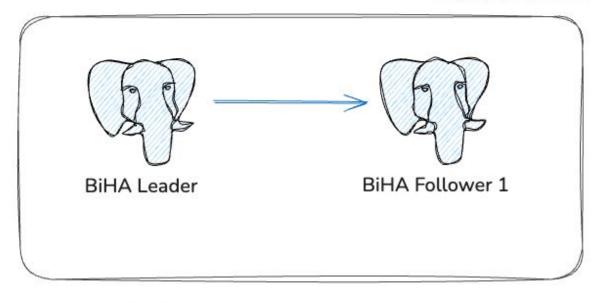


## BiHA cluster quorum

nquorum=2

Quorum is a minimum number of nodes that participate in the leader election

If you have a cluster with three nodes where nquorum=2 and one follower node is down, the cluster leader will continue to operate

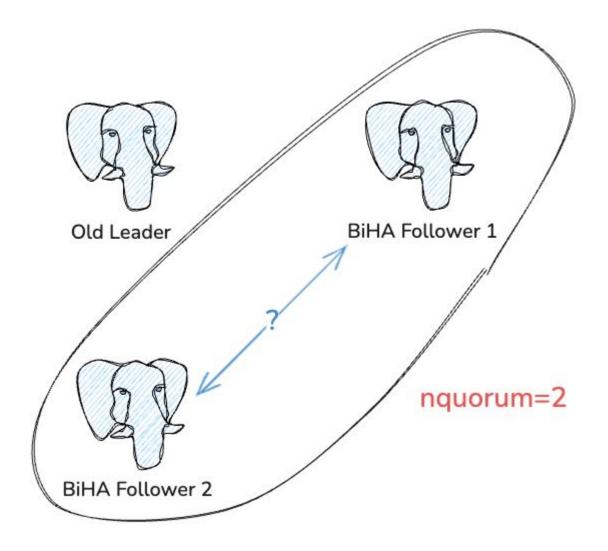




## BiHA cluster quorum

Pos gres Pro

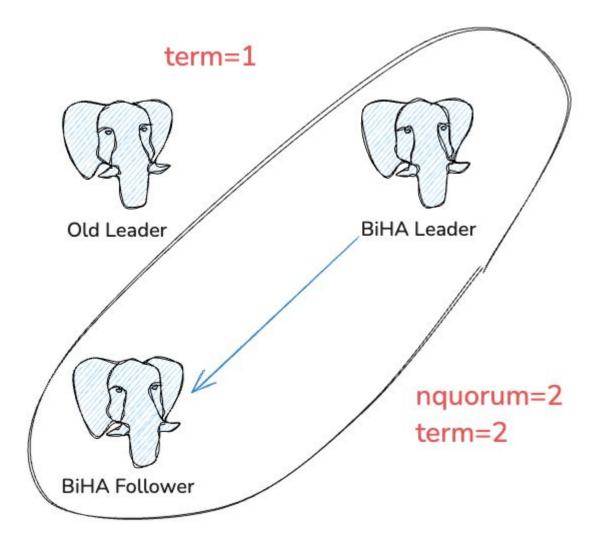
- Leader node cannot operate without quorum
- Promotion is done automatically: the follower cluster node with the most recent LSN becomes cluster Leader
- The elections are based on the cluster quorum



### BiHA term

### Pos gres Pro

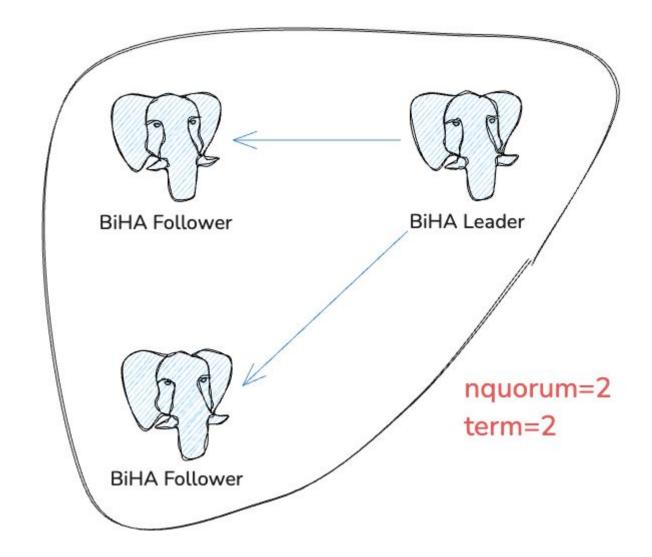
- After the new leader node is elected, the term value is incremented for all cluster node
- Cluster quorum and the term concepts are implemented in BiHA based on the Raft consensus algorithm





### BiHA term

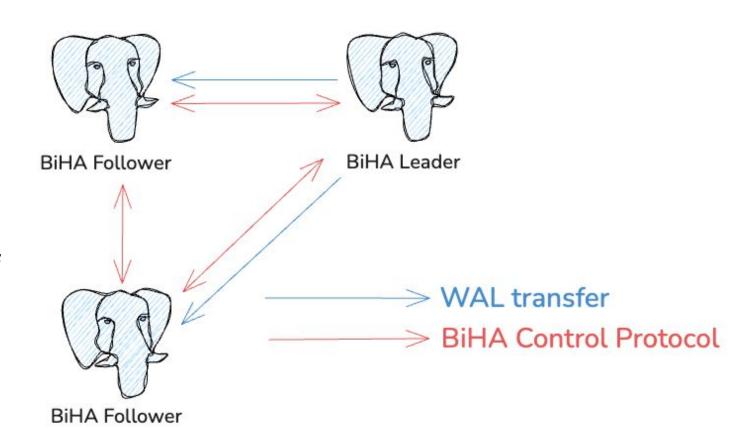
- If, after elections of the new leader, the old leader returns to the cluster, it's TERM is lower than new clusters TERM.
- So, in order to protect from split brain it cannot be a leader and switches to a follower





## BiHA control protocol

- The control channel is used to exchange service information between the nodes
- Every node has BiHA worker process that uses BiHA control protocol (in red)
- Continuous monitoring of the status of cluster nodes

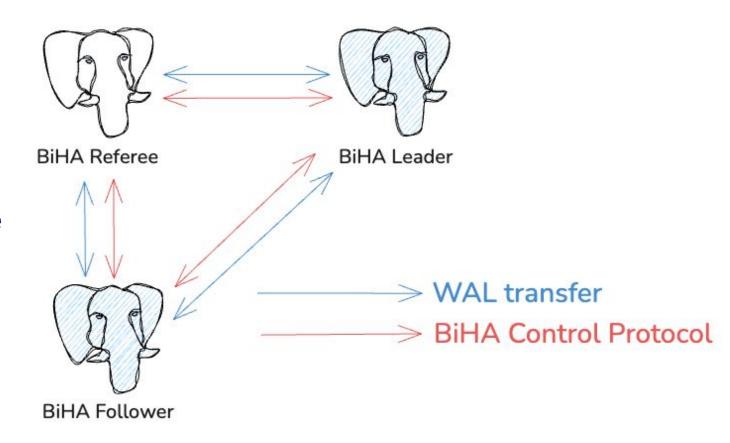


## BiHA



### referee - configuration 2+1

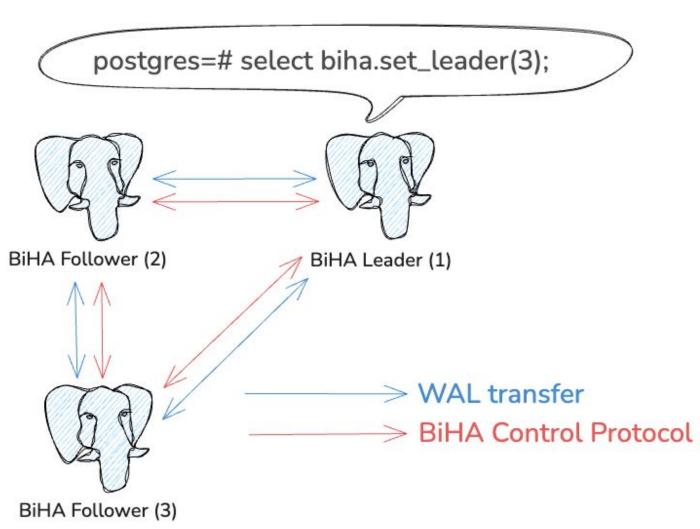
- Setup referee to avoid split-brain situations
- Referee participates in elections, but not contain any user data
- Referee with WAL receive the entire WAL from the Leader node
- In some circumstances Follower can tries to get missing WAL files from the Referee



## **BiHA** switchover



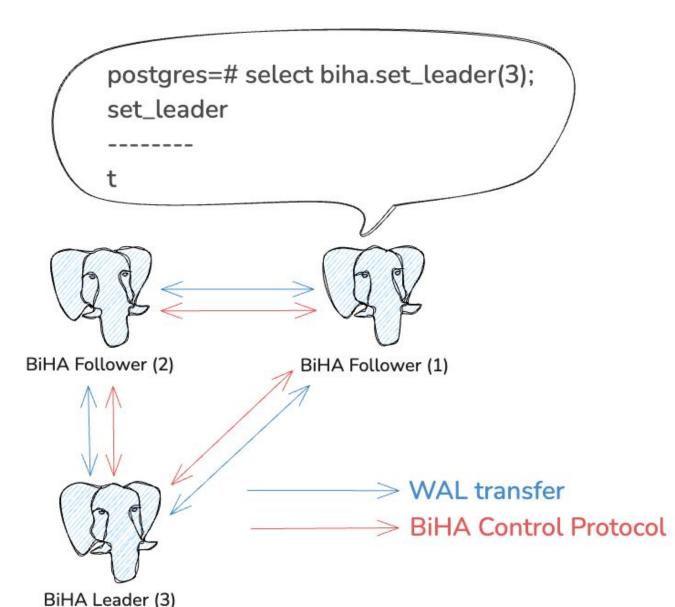
- To put the Leader into maintenance mode
- To assign a leader to a preferred host
- After returning the old leader





## **BiHA** switchover


- All attempts to perform elections are blocked and the timeout is set
- The current leader node becomes the follower node
- The newly selected node becomes the new leader
- If the switchover process does not end within the established timeout, the selected node becomes the follower and new elections are performed to choose the new cluster leader





## BiHA failover

- Failover or automatic change of leader happens in emergency situations
- When a leader fails, the follower organize a voting process to select a new leader
- The follower node with maximus LSN (the most nearest to old Leader) becomes the new leader



BiHA Follower (3)

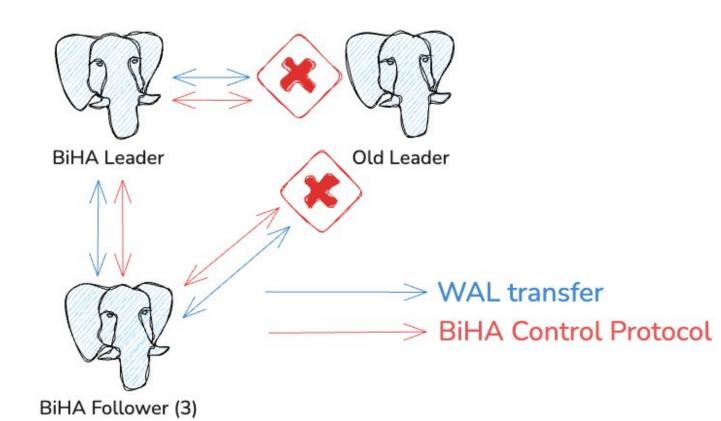




## **BiHA**Network failure



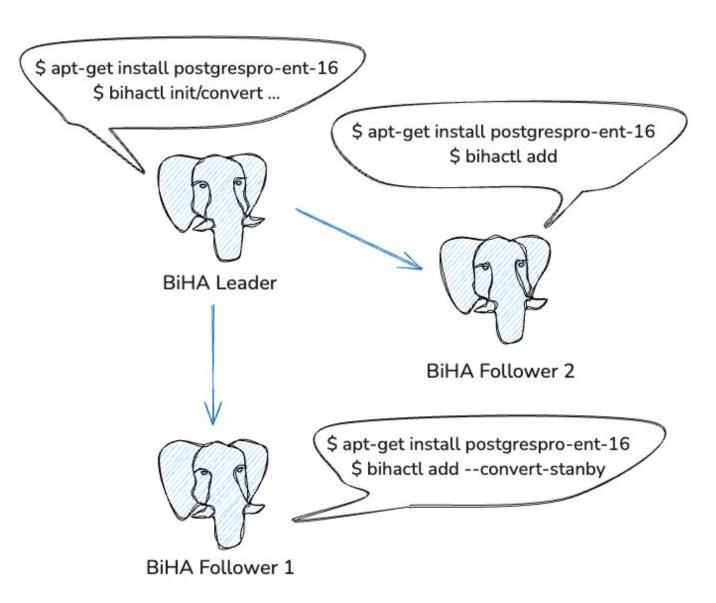
- Network failure between the Leader node and follower nodes
- The old Leader becomes read-only
- This protection ensures that any operation that modify data are prohibited to prevent recording to several Leaders simultaneously (Split-brain)



### **Benefits of BiHA**

Pos gres Pro

- Build-in to the Postgres Pro
- Easy installation and configuration
- No any additional software required
- No any additional nodes required
- Operational updates without delays



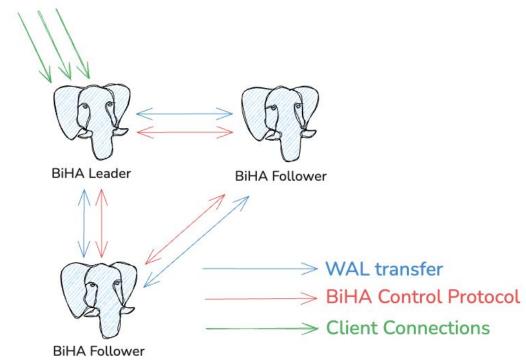
# Clients request & load balancing

## libpq

Pos gres Pro

- Standard libpq C library operator
- The goal is to find the leader via `target\_session\_attrs` parameter
  - read-write
  - read-only
  - primary
  - https://www.postgresql.org/docs/curre nt/libpq-connect.html
- Same operators are applicable for languages like Python, Java, Go, etc.
- In case of failure the client will automatically reconnect to the new Leader





## **HAProxy** (with external script)



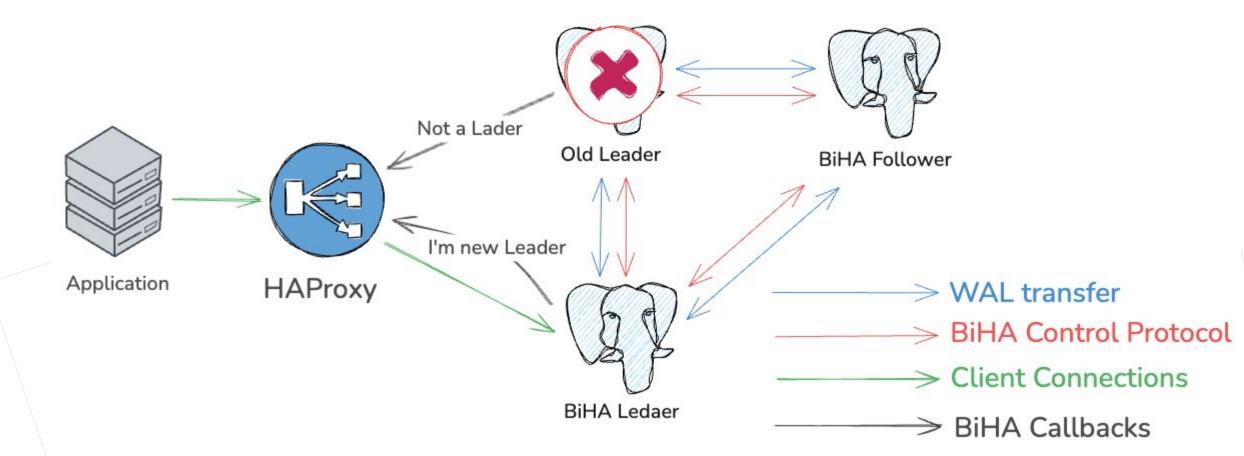
- The most popular util that can handle some serious logic
- Easy to install, configure and maintain
- Has a GUI and prometheus format metrics
- And the first option on how to find the Leader is to use an external script

```
backend biha-rw from unnamed_defaults_1
  mode tcp
  option external-check
  external-check command /etc/haproxy/check_biha_leader.sh
  timeout queue 5s
  default-server inter 500ms downinter 1s fall 3 rise 2 on-marked-down shutdown-sessions
  server biha-leader vp-bihatest-pgproee-2.l.postgrespro.ru:5435 check
```

### **HAProxy with Data Plain API**

Pos gres Pro

- HAProxy backends can be defined dynamically via Data Plain API
- It's done by running callbacks scripts in BiHA cluster
- Fast and furious



#### Other custom solutions



- TCP proxy solutions like NGINX
- keepalived
- Hashicorp Consul service discovery + Consul template + NGINX/HAProxy
- Own script, tool, etc...

#### Conclusion



- libpq and engineer team are not bothered on how application find the target session
- haproxy more flexible solution, but requires configuration and tuning. And maybe it's own HA
- KeepaliveD not so flexible as HAProxy but done its job well
- Other solutions not recommended;)

#### How to backup BiHA?

## **Backup utils**



- pg\_basebackup standard postgresql backup tool. Fast, flexible, but needs custom wrappers to operate
- WAL-G fast and has S3-like storage compatibility from the box
- pgbackrest another good utility with S3 compatibility
- Barman old, but good tool
- pg\_probackup multitool with multi-purposes

# pg\_probackup



#### **Key features:**

- S3 compatibility out of the box
- Integrity control
- Well compressed incremental backups
- Most processes backup, archive, restore, delete, validate, etc can be runned in parallel mode
- Local and remote operation mode
- Partial restore
- Synchronization of delayed Replica

# pg\_probackup 3



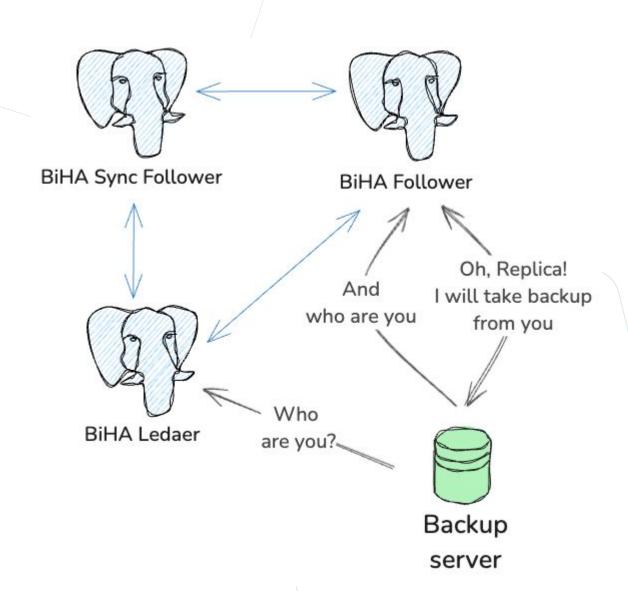
#### More powerful:

- New replication protocol
- Remote mode don't need SSH anymore
- Improved partial database restore
- FUSE filesystem features
- All this is compatible with backups created with pg\_probackup 2

## So, how to backup BiHA



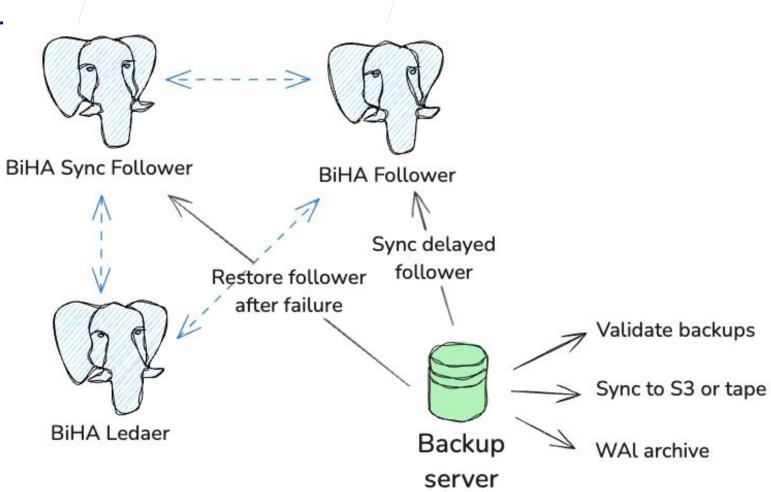
- As usual, but we need to find the desired node
  - If we have a HAProxy let's use it!
  - SQL interface
  - Bash script
  - Different tools, but the goal is one find
     the desired node in cluster



#### What else



- Easy follower return to the cluster
- Fast sync of severely lagging replica
- Validate your backups
- Sync to S3 or tape
- Work with WAL archive (PiTR)



#### Conclusion



# BiHA - Built-in-High-Availability

- Does not have disadvantages of external cluster software
- Simplifies setup and configuration of physical replication
- Automatically elects the new Leader in case of failures
- Does not require additional infrastructure: nodes, software and network channels
- Integrated to the Postgres Pro Enterprise 16+

Posegres Pro

# 



Reliable DBMS for extremely high-workload requirements

For the latest news join our community at LinkedIn



**Email:** 

india@postgrespro.com